







ENDLESS DESIGN POTENTIAL

FULLY REALIZED

Foundry commands attention by delivering on every style aspect of cedar—from the classic elegance of cut shingles to the rugged look of split shake. The beauty and curb appeal come effortlessly with single course panels and the longest repeat pattern in the industry, along with molds cast from real wood shakes and shingles to create a virtually seamless design.

- Replicates the beautiful texture of shake
- Complete array of shake and shingle designs
- · Widest array of colors, including solid and weathered
- Colors match all major siding brands
- Molds cast from real wood shakes and shingles
- Virtually seamless design
- 40 linear feet without repetition best in class



SHINGLES

GRAYNE SHINGLE SIDING

AS REAL AS IT GETS

With its undeniable presence and true and weathered color selection, Grayne Shingle Siding gorgeously replicates the look of cedar. It features a realistic woodgrain you have to see and touch to appreciate. It's also easy to install and designed for minimal waste and little maintenance.





Grayne Color Palette



Grayne Color Palette







Grayne Color	Recommended J-Channel Color
Cape Grey 401	258
Lakeside Blue 403	155
Ridge Moss 404	152
Aspen Brown 405	539
Aged Grey 451	664
Treated Cedar 453	717
Harvest Shade 456	644
Mountain Ash 457	277
Rustic Slate 458	692



SPLIT SHAKE SIDING

HANDCRAFTED HEAD TURNER

Our Split Shake Siding uses its extra-deep shadow lines and rustic cut edges to lend homes beauty and drama. This is the essential aesthetic of cedar color and form that lasts for the life of your siding.








STAGGERED SHAKE SIDING

CAPTURE THE SPIRIT OF CEDAR

Staggered Shake Siding celebrates the uneven cuts, random woodgrain textures and offset spacing that makes hand-split cedar shakes so dramatic and compelling. Choose from two large profiles that work as whole-house or accent applications.








PERFECTION SHINGLE SIDING

BIG ON CHARACTER

Perfection Shingles blend the deep, vertical shadow lines of split cedar shakes with the refined look of cedar shingles. The 7" profile makes these shingles ideal for whole-home applications or as an accent to add a touch of rustic beauty.








ROUND SHINGLES

CHARM TAKES CLASSIC SHAPE

Round Shingles make the perfect topping, with a roughhewn texture and cedar grain that lend homes a warm, welcoming appearance.





Standard Foundry Color Palette



Standard Foundry Color Palette



Round Shingle available in 008, 034, 112, 123, 202, 278. Other colors available as a Special Order item. All product orders must follow special order guidelines. Please contact Foundry Customer Service for more information.

Perfection Shingle, Split Shake, and 7" & 10" Staggered Shake can also be ordered in alternative manufacturer color matches; please see the master color match list, available on FoundrySiding.com, for the full list of available colors.

Weathered Color Palette



Weathered Color Palette



Weathered Collection®	Recommended J-Channel Color
Vanilla Bean 804	179
Golden Straw 806	165
Rustic Cedar 809	179
Vintage Taupe 820	180
Sandalwood 821	246
Harvest Wheat 822	008
Moon Rock 826	258
Colonial Grey 827	258
Rustic Brown 828	235
Red Cedar 834	210
Denim 888	913
Midnight Cloud 889	672
Reclaimed Cedar 890	648
Arizona Clay 891	717

Weathered colors not available in Round profile. 804, 806, 821, 888, 889, 890, and 891 only available in Split Shake and 7" Staggered Shake.

Midnight Cloud 889

PROFILES



5" Grayne
5" Exposure
Item# 1605***
Length: 60 ½"
24 panels / carton
½ square / carton
29 lbs. / carton
Recommended J-Channel: 3/4"



7.5" Grayne
7.5" Exposure
Item# 1607***
Length: 60 ½"
32 panels / carton
1 square / carton
46 lbs. / carton
Recommended J-Channel: 3/4"



Perfection Shingle
7" Exposure
Item# 1401***
Length: 60 ³/4"
34 panels / carton
One square / carton
55 lbs. / carton
Recommended J-Channel: 3/4"



Round Shape
6" Exposure
Item# 2001***
Length: 60"
20 Panels / carton
½ square / carton
30 lbs. / carton
Recommended J-Channel: 3/4"



Staggered Shake
7" Exposure
Item# 1301***
Length: 60 ¾"
34 panels / carton
One square / carton
62 lbs. / carton
Recommended J-Channel: 1"



Staggered Shake

10" Exposure
Item# 1201***
Length: 62 ½"

23 Panels / carton
One square / carton
60 lbs. / carton
Recommended J-Channel: 1"



Split Shakes
7" Exposure
Item# 1101***
Length: 60 3/4"
34 panels / carton
One square / carton
55 lbs. / carton
Recommended J-Channel: 1"

Notes: Fullback Foam Shims are .5" thick.

When using the shims a 1½" J-Channel is recommended.

*** Indicates color number.



TRIM AND ACCESSORIES



3/4" J-Channel Item #7007*** Length 90" 20 Pieces/Carton 32 lbs./Carton approx



1-1/2" J-Channel Item #7009*** Length 90" 10 Pieces/Carton 12 lbs./Carton approx



1" J-Channel Item #7008*** Length 90" 20 Pieces/Carton 32 lbs./Carton approx



Undersill/Utility Trim
Item #7402***
Length 90"
20 Pieces/Carton
13 lbs./Carton approx





Vinyl Starter Strip Item #7510000 Length 90" 20 Pieces/Carton 18 lbs./Carton approx



Fullback Foam Panel
Only available in the
7" Shake profile.

7" Shake profile. Item #7800000 Length 28 1/2" 11 Pieces/Carton 32 lbs./Carton approx



Shapes Starter Strip

Item #7300000 Length 60" 20 Pieces/Carton 11 lbs./Carton approx



CORNER KITS



7" Perfection Shingle Corner Kit 4 Corners & 8 Pieces of

4 Corners & 8 Pieces of 3/4" J-Channel (56 in. long). Item #7641*** Length 56" 12 Pieces/Carton 10 lbs./Carton approx



7" Split Shake / 7" Staggered Shake Corner Kit

4 Corners & 8 Pieces of 1" J-Channel (60 in. long). Item #7341*** Length 56" 12 Pieces/Carton 10 lbs./Carton approx



10" Staggered Shake Corner Kit

4 Corners & 8 Pieces of 1" J-Channel (60 in. long). Item #7241*** Length 60" 12 Pieces/Carton 10 lbs./Carton approx

Notes: Fullback Foam Shims are .5" thick.
When using the shims a 1½" J-Channel is recommended.
*** Indicates color number.

INNOVATIVE PERFORMANCE

- Wind resistance up to 170 mph
- Class A fire rated
- Easy-to-install design
- Single course panels save waste

LOW MAINTENANCE

- · Virtually maintenance-free design
- Never needs painting or staining

PEACE OF MIND

- Limited Lifetime Warranty
- Won't warp, sag or buckle
- Made in the USA
- Lightweight and easy to repair in the event of damage

REMARKABLY SUSTAINABLE

- Less environmental impact compared to fiber cement shakes
- Environmental product declaration available
- Incorporates post-industrial recycled materials

EASY INSTALLATION

- Easy to install
- Can be cut with tin snips
- Single course
- Lightweight and easy to repair







