

MANUFACTURED STONE

Table of Contents

NEW FOR 2024	2
ENHANCED COLORING SYSTEMS	6
HAND COLORING	8
MOISTURE CONTENT	9
GROUT COLOR IMPACT	

Color Palettes

SHALE



CAVERN pg. 32





pg. 42

pg. 48

DESERT SANDS

pg. 54

pg. 14



pg. 28

TIMBER pg. 62

Stone by Profile





pg. 81

DRY STACK LIMESTONE pg. 83

FIELDSTONE pg. 85 pg. 87

RIVER ROCK PRECISIONFIT pg. 91

pg. 89

Architectural Creativity

STONE TRIM & ACCESSORIES	92
GROUTING TECHNIQUES	96
LIMITLESS OPTIONS	98
HOW LIGHTING AFFECTS COLOR	100
FAQ	102
MULTI-FAMILY	103

Stone Index.

Stone color representation may be affected by variations in photographic display, indoor/ outdoor lighting, printing methods and monitor calibration. Always refer to actual product samples for accurate color representation.

ITED WARRAN

CTURED: COLORADO DRY STACK N THE COVER: NIAGARA TERRA CUT ON TH



METICULOUS CARE FOR DETAILS

Stones used to create ProVia manufactured stone were carefully selected from unique geographic regions. These stones were then skillfully molded and cast, with special care taken to replicate the natural beauty of the undercut to achieve stunning realism. During the production process color is meticulously added to each stone using raw pigments and oxides to achieve a rich, authentic look.



ARTISANSHIP

Through years of experience, innovation and artistic excellence – ProVia stone collections provide enduring beauty that reliably withstands the elements.



DEEP UNDERCUTS

Capturing drama through shadows created by deep undercuts is a technique that produces stone collections of lasting beauty and realism.



LUSH COLORS

From richly textured surfaces to artistically infused colors including ochres, umbers, plums and russets - ProVia stone collections add warmth and beauty to any home.

PIONEERING THE WAY TO EXACTING STANDARDS

We use nothing but the finest materials in our products including superior shale aggregates. Each mixture of base material is quality controlled for batch-to-batch consistency. Our leading edge processes and equipment ensure that every step in the creation of our products is optimized for aesthetics and consistency. A relentless pursuit of quality and excellence in products and services distinguishes us from other stone manufacturers and helps us deliver real value to every customer, every day.



INDUSTRY ASSOCIATION, ACCREDITATION AND TESTING

ProVia is leading the way in quality adherence, having completed **CMHA's Manufactured Stone Veneer Product Certification Program**, which certifies ProVia's products as achieving a new benchmark in the industry for Physical Properties, Shear Bond Strength, Freeze-Thaw Durability and Linear Drying Shrinkage.



Additionally, ProVia stone products are voluntarily third-party tested and certified through the **IAPMO** product certification agency and meet or exceed ASTM, IBC and IRC standards.

ProVia is a proud member of the **Masonry Stone Veneer** committee of the **Concrete Masonry & Hardscapes Association**, which is the voice of our industry. As such, we support advocacy in building code and ASTM standards, quality materials, installation and design.



It's just one more way we serve our customers, by caring for details in ways others won't.

New Profile THIN BRICK

Brick homes and buildings exude an imposing presence – the intricate masonry and stately appearance of stacked bricks combine for an impressive structure. Brick has been an integral part of construction since ancient times, and the first settlers in America brought that craftsmanship to New England with them. Clay from lake and riverbed sediment was plentiful in the region, and brickmaking was an important trade. Brick structures proved to be reliably solid, fire and corrosion-resistant, and incredibly durable; the use of brick for construction of homes, businesses and institutions soon outpaced other materials.







BOSTON THIN BRICK

NOMINAL DIMENSIONS Width: 7¼" Height: 2⁵/8" Depth: ¹⁵/16" NEW

New Color GRAPHITE TERRA CUT[™]





ENHANCED COLORING SYSTEMS

ProVia is proud to offer two industry-original, enhanced coloring processes that are designed to capture the beauty of real stone colors, while elevating the vibrant intensity of the stone palette for maximum depth and dramatic curb appeal.

The **ENHANCED** coloring process combines artisan crafting with our state-of-the-art manufacturing processes involving special molds and multiple stages of hand-layering rich pigments.



Look for this symbol next to the Enhanced colors featured in our catalog:

- Alpine PrecisionFit[™]
- Alta Natural Cut[™]
 Arctic PrecisionEit[™]
- Arctic PrecisionFit
 Boston Thin Brick
- Cobblestone Thin Brick
- Cobblestone Thin Brick
- Delaware Thin Brick
 Frost Terra Cut[™]
- Frost Terra Cut
 Graphite Terra Cut[™]
- Graphite Terra Cut
 Harbor Limestone
- Midnight Thin Brick
- Mystic Ledgestone

- Obsidian Edge Cut™
- Onyx PrecisionFit[™]
- Pearl Dry Stack
- Polar Edge Cut™
- Rainier Terra Cut[™]
- Silverlake Chisel Cut™
- Silverton Ridge Cut[™]
- Southport Dry Stack
- Tundra Edge Cut™
- Vail Limestone

Our **PREMIUM ENHANCED** coloring system involves everything the Enhanced process involves with the addition of hand-selecting individual stones to receive specialized color, bringing out maximum depth and vibrant curb appeal, to create a unique look you won't find anywhere else.



Look for this symbol next to the Premium Enhanced colors featured in our catalog:

- Denali Ridge Cut™
- Niagara Terra Cut™







HAND COLORING

Through years of experience, innovation and artistic excellence, ProVia utilizes a state-of-the-art manufacturing process to create beautifully textured stones that are hand colored to capture the beauty and uniqueness seen in nature. **As with any artisanal product, there will be variance from piece-to-piece.**





MOISTURE CONTENT

Manufactured stone is made from a concrete mixture that contains high-quality, light weight aggregates and Portland cement that are combined with water, and then wet cast into molds.


The higher the moisture content of a stone, the darker and more saturated it's appearance. **The stone will lighten as the moisture equalizes**. The moisture content in the stone may take **up to 6 months** to equalize, depending on weather conditions. Most installations require multiple boxes of stone, which may be at varied stages of curing.



Uncured Stone



Cured Stone



GROUT COLOR IMPACT



COLOR REFLECTS YOUR DISTINCT PERSONALITY

When considering stone colors and profiles, the choice of grout color is really a big deal as it can make a significant difference in the overall look of the stone installation.

For many homeowners however, grout color is nearly impossible to visualize, and dealer showrooms are unable to inventory the hundreds of sample boards that would be required to demonstrate all the various options.


That's why our industry exclusive **Grout Color Visualizer** was created to open up your mind to all the different looks you can create using various combinations of stone and grout from the comfort of your home.

For more information on grout techniques, see page 96.



Try it for yourself at provia.com/grout-visualizer





Stone by COLOR PALETTES

GATHERING INSPIRATION FROM NATURE

Our color palettes are designed to give you confidence in choosing the right stone colors for your home. Gathering inspiration from natural settings across the United States, the following groupings depict similar color palettes being used across a variety of stone profiles.



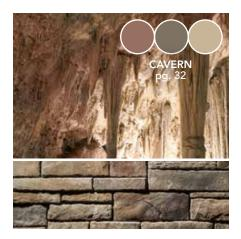
Selecting stone and stone accessories should be enjoyable as you consider the various stone profiles and color choices available to you. This color palette guide, and any areas marked with our exclusive Architectural Creativity icon, will help assist you in creatively blending various colors, profiles, trim colors and other design details to distinguish the look of your home, add tremendous curb appeal and create an exterior that you and your neighbors will love.

























UNIQUELY BLENDED ASHEN HUES

The Shale palette offers a subtle midnight darkness that many homeowners are striving to achieve.







GRAY ting Trim Color



ProVia goes to great lengths to ensure our Manufactured Stone properly depicts natural cut stone. Organic, natural pigments are skillfully applied by hand, producing remarkable/incredible variety in stone color and patterns. Care has been taken to ensure the images in this catalog represent the actual product as closely as possible. Factors such as printing techniques and digital screen settings can alter the way colors are represented in print and online. We recommend that a physical sample is always referenced when choosing a stone for your project







DENALI RIDGE CUT™

STONE DIMENSIONS Width: 5" - 16" Height: 2¹/2" - 9" Depth: 1¹/2" - 2" \star

*

NIAGARA TERRA CUT[™]

χ

STONE DIMENSIONS Width: 3" - 22" Height: 2" - 8" Depth: ³/4" - 2"





STONE DIMENSIONS Width: 3" - 16" Height: 4" Depth: 1¹/₂"

DRY STACK INSTALLATION



CASTLEROCK RIDGE CUTTM


()

STONE DIMENSIONS Width: 5" - 16" Height: 2¹/₂" - 9" Depth: 1¹/₂" - 2"



STONE DIMENSIONS Width: 6" - 21¹/2" Height: 3" - 12" Depth: 1³/4"

20



SILVERLAKE CHISEL CUT™

STONE DIMENSIONS Width: 4" - 20¹/2" Height: 1¹/2" - 4" Depth: 1" - 21/8"



week the

FLINTRIDGE TERRA CUT™

STONE DIMENSIONS Width: 3" - 22" Height: 2" - 8" Depth: ³/4" - 2"



PRECISIONFIT[™]

STONE DIMENSIONS Width: 9", 13¹/₈" - 22³/₈" Height: 3¹⁵/₁₆" Depth: 1" - 2¹/₄"

2.45条建筑中国

23



MYSTIC LEDGESTONE

 \sum

STONE DIMENSIONS Width: 6" - 21¹/₂" Height: 1¹/₄" - 6¹/₂" Depth: 1" - 2¹/₄"



HARBOR LIMESTONE


STONE DIMENSIONS Width: $5^{1}/2^{"} - 21^{1}/2^{"}$ Height: 2" - $12^{1}/2^{"}$ Depth: 1" - $1^{3}/4^{"}$





OXFORD LEDGESTONE

STONE DIMENSIONS Width: 6" - 21¹/2" Height: 1¹/4" - 6¹/2" Depth: 1" - 2¹/4"






STONE DIMENSIONS Width: 3" - 22" Height: 2" - 8" Depth: ³/₄" - 2"









NATURALLY AGED SEPIA SHADES


The golden browns, grays and beiges of our Fossil palette portray the realism of ancient nature.



BROWN Complementary Trim Color

BUFF Contrasting Trim Color

ProVia goes to great lengths to ensure our Manufactured Stone properly depicts natural cut stone. Organic, natural pigments are skillfully applied by hand, producing remarkable/incredible variety in stone color and patterns. Care has been taken to ensure the images in this catalog represent the actual product as closely as possible. Factors such as printing techniques and digital screen settings can alter the way colors are represented in print and online. We recommend that a physical sample is always referenced when choosing a stone for your project



OSAGE LEDGESTONE

し、金

STONE DIMENSIONS Width: 6" - 21¹/2" Height: 1¹/4" - 6¹/2" Depth: 1" - 2¹/4"

and.

AMHERST

(

STONE DIMENSIONS Width: 5¹/2" - 21¹/2" Height: 2" - 12¹/2" Depth: 1" - 1³/4"


TOP ROCK FIELDSTONE

RANDOM STONE SHAPES 3" - 16¹/4" Depth: 1" - 1¹/2"



ProVia stone collections provide vibrant color, natural beauty and realism.





ORNATE UNDERGROUND BLUSH

The Cavern palette's rich browns and rustic reds reflect stone found deep within the earth.





BUFF Contrasting Trim Color

ProVia goes to great lengths to ensure our Manufactured Stone properly depicts natural cut stone. Organic, natural pigments are skillfully applied by hand, producing remarkable/incredible variety in stone color and patterns. Care has been taken to ensure the images in this catalog represent the actual product as closely as possible. Factors such as printing techniques and digital screen settings can alter the way colors are represented in print and online. We recommend that a physical sample is always referenced when choosing a stone for your project

YOSEMITE RIDGE CUT[®]

()

1

C CENT

e alle

STONE DIMENSIONS Width: 5" - 16" Height: 2¹/2" - 9" Depth: 1½" - 2"

SHAWNEE DRY STACK

STONE DIMENSIONS Width: 5" - 21¹/2" Height: 1" - 5¹/2" Depth: 1" - 2"



SUSQUEHANNA LEDGESTONE

 \bigcirc

STONE DIMENSIONS Width: 6" - 21¹/2" Height: 1¹/4" - 6¹/2" Depth: 1" - 2¹/4"

RUSSET TERRA CUT™

()

STONE DIMENSIONS Width: 3" - 22" Height: 2" - 8" Depth: ³/₄" - 2"



$\bigcirc]$

OLD DOMINION FIELDSTONE

RANDOM STONE SHAPES 3" - 16¹/₄" Depth: 1" - 1¹/₂"







DELICATE TAWNY COMPLEXION

With its cool earthtone hues, the soothing look of the Glacier palette can create an appealing design element for many architectural styles.



ProVia goes to great lengths to ensure our Manufactured Stone properly depicts natural cut stone. Organic, natural pigments are skillfully applied by hand, producing remarkable/incredible variety in stone color and patterns. Care has been taken to ensure the images in this catalog represent the actual product as closely as possible. Factors such as printing techniques and digital screen settings can alter the way colors are represented in print and online. We recommend that a physical sample is always referenced when choosing a stone for your project








POLAR EDGE CUT™

STONE DIMENSIONS Width: 3" - 16" Height: 4" Depth: 1½"


DRY STACK INSTALLATION











SOPHISTICATED DESERT SOUTHWEST COLORS


The deep sweltering warm colors of the southwestern desert add that extra design element to heat up the appeal of your home's exterior.



BROWN Complementary Trim Color

BUFF Contrasting Trim Color


ProVia goes to great lengths to ensure our Manufactured Stone properly depicts natural cut stone. Organic, natural pigments are skillfully applied by hand, producing remarkable/incredible variety in stone color and patterns. Care has been taken to ensure the images in this catalog represent the actual product as closely as possible. Factors such as printing techniques and digital screen settings can alter the way colors are represented in print and online. We recommend that a physical sample is always referenced when choosing a stone for your project



PRESCOT LEDGESTONE

STONE DIMENSIONS Width: 6" - 21¹/₂" Height: 1¹/₄" - 6¹/₂" Depth: 1" - 2¹/₄"

43




OZARK LEDGESTONE

()

44

STONE DIMENSIONS Width: 6" - 21¹/₂" Height: 1¹/₄" - 6¹/₂" Depth: 1" - 2¹/₄"




1000年間日本11年4月

A DECK

SANTEE LEDGESTONE

STONE DIMENSIONS Width: 6" - 21¹/2" Height: 1¹/4" - 6¹/2" Depth: 1" - 2¹/4"


THE REAL PROPERTY OF THE PARTY OF THE PARTY





SHENANDOAH FIELDSTONE

RANDOM STONE SHAPES 3" - 16¹/4" Depth: 1" - 1¹/2"





ProVia stone collections provide design versatility and architectural enhancement.





BOLD SMOKEY TONES


The strong distinctive natural wood base tones of our Mesquite palette give you a taste of the southwest.



NATURAL Complementary Trim Color

BUFF Contrasting Trim Color

ProVia goes to great lengths to ensure our Manufactured Stone properly depicts natural cut stone. Organic, natural pigments are skillfully applied by hand, producing remarkable/incredible variety in stone color and patterns. Care has been taken to ensure the images in this catalog represent the actual product as closely as possible. Factors such as printing techniques and digital screen settings can alter the way colors are represented in print and online. We recommend that a physical sample is always referenced when choosing a stone for your project



SAGINAW LEDGESTONE

 \bigcirc

STONE DIMENSIONS Width: 6" - 21¹/2" Height: 1¹/4" - 6¹/2" Depth: 1" - 2¹/4"

PENNSYLVANIA FIELDSTONE

 \mathbf{x}

RANDOM STONE SHAPES 3" - 16¹/4" Depth: 1" - 1¹/2"


MICHIGAN RIVER ROCK

RANDOM STONE SHAPES 3" - 16¹/2" Depth: 2"

BRINDLE CHISEL CUT™

STONE DIMENSIONS Width: 4" - 20¹/2" Height: 1¹/2" - 4" Depth: 1" - 21/8"

-






ProVia stone is known as a premier, artfully hand-crafted manufactured stone product.

A FOCUS THAT HAS LED US TO EXACTING STANDARDS

ProVia's manufactured stone products are precisely crafted from a unique blend of shale-based aggregates and strong, durable cement making it 2.5 times stronger than typical manufactured stone.



DESERT SANDS Palette



BLONDE HUES OF THE PACIFIC SOUTHWEST

The Desert Sands palette incorporates miles of delicate blonde sand with a hint of mountainous terrain.



ProVia goes to great lengths to ensure our Manufactured Stone properly depicts natural cut stone. Organic, natural pigments are skillfully applied by hand, producing remarkable/incredible variety in stone color and patterns. Care has been taken to ensure the images in this catalog represent the actual product as closely as possible. Factors such as printing techniques and digital screen settings can alter the way colors are represented in print and online. **We recommend that a physical sample is always referenced when choosing a stone for your project**

BRIGHTON LEDGESTONE


STONE DIMENSIONS Width: 6" - 21¹/₂" Height: 1¹/₄" - 6¹/₂" Depth: 1" - 2¹/₄"

ADOBE SANDS

A MAR

tenter of

STONE DIMENSIONS Width: 9", 13¹/8" - 22³/8" Height: 3¹⁵/16" Depth: 1" - 2¹/4"



STRATHMORE FIELDSTONE

RANDOM STONE SHAPES 3" - 16¹/4" Depth: 1" - 1¹/2"

INNOVATION AND QUALITY DESIGNED TO BE A CUT ABOVE.

At ProVia, we focus our attention on every detail that customers value.

Our passion for details drives us to produce the finest in design, coloring, material selection, aesthetic layout, molding, production, packaging, shipping and service. We care about details in ways others won't, and for this, we are known as a premier supplier of artfully hand-crafted manufactured stone.



SPANISH MOSS Palette



BLUSHES OF THE AMERICAN SOUTH


Spanish moss grows from southern oak trees and attracts onlooker's attention in a subtle way. This palette is excellent for homeowners looking to complement their bold siding and trim with a more subdued tone that draws attention in a unique way with its tame demeanor.



BROWN Complementary Trim Color

BUFF Contrasting Trim Color


ProVia goes to great lengths to ensure our Manufactured Stone properly depicts natural cut stone. Organic, natural pigments are skillfully applied by hand, producing remarkable/incredible variety in stone color and patterns. Care has been taken to ensure the images in this catalog represent the actual product as closely as possible. Factors such as printing techniques and digital screen settings can alter the way colors are represented in print and online. We recommend that a physical sample is always referenced when choosing a stone for your project



WHISPERWOOD DRY STACK

STONE DIMENSIONS Width: 5" - 21¹/2" Height: 1" - 5¹/2" Depth: 1" - 2"







ProVia stone is a great choice for decorative walls and more.

PROFESSIONAL-CLASS

THE DIFFERENCE BETWEEN STANDARD AND STAND OUT.

Did you know? We are committed to providing the best quality manufactured stone products. Our products and methods are tested using ASTM C1670 standards. These tests are completed in accordance with the National Concrete Masonry Association Research and Development Laboratory. Not all manufacturers comply with this third-party endorsement that ensures code compliance, but that is where our professional class products make the difference between standard and stand out.

To learn more details about our stone certifications and technical information, visit provia.com/stone/technology





TIMBER Palette



COPIOUS WOODLAND TINTS

The honeyed browns of oak wood, together with the warm flame of rustic orange and ashen gray smoke combine to create the colors of the Timber palette.






BUFF Contrasting Trim Color

ProVia goes to great lengths to ensure our Manufactured Stone properly depicts natural cut stone. Organic, natural pigments are skillfully applied by hand, producing remarkable/incredible variety in stone color and patterns. Care has been taken to ensure the images in this catalog represent the actual product as closely as possible. Factors such as printing techniques and digital screen settings can alter the way colors are represented in print and online. We recommend that a physical sample is always referenced when choosing a stone for your project







ProVia stone is a great choice for decorative walls and more.

BEAUTY THAT IS ENHANCED BY DURABILITY AND REALISM.

Our passion for creating the most beautiful, realistic and long-lasting manufactured stone for homes, architectural structures and accent areas has become our signature. Our desire is to engineer and manufacture stone with beauty enhanced by durability and realism, to create products so close to natural stone, you'll have to turn it over to know it's manufactured.



Stone by PROFILE

ProVia[®] is a leading manufacturer of stone products for residential and commercial applications. Artfully crafted and designed to replicate the beauty and elegance of natural stones, each ProVia stone is manufactured for exceptional realism and quality. The result is a product that will reflect its original beauty for years to come. ProVia can help take what you've imagined and bring it to life.

The following pages show examples of how ProVia stone products have turned dreams into reality for homeowners just like you. ProVia offers distinct stone profiles that offer completely unique looks that will fit any design style.



BRIGHTON LEDGESTONE

COBBLESTONE THIN BRICK

STAT.

THIN BRICK

Handmade and stylish

Thin Brick embodies the texture, composition, and natural shades of genuine hand-made brick. Inspired by and molded from handmade, kiln-fired clay brick, this profile offers the definitive and consistent characteristics of traditional brickwork.









Delaware

Midnight pg. 3

Cobblestone

Boston pg. 4

CASTLEROCK RIDGE CUT™

RIDGE CUT[™]

Deep and contoured

Inspired by the rugged beauty of the landscape and infused with craggy contours for a distinct profile, Ridge Cut manufactured stone is a ProVia exclusive. Square, rectangular, and asymmetrical slabs of various sizes reside together as in nature, with deep cuts, rough surfaces and varied proportions reminiscent of mountain ranges.







Denali Shale Color Palette - pg. 17



Silverton Shale Color Palette - pg. 18



Yosemite Cavern Color Palette - pg. 33




EDGE CUT[™]

Clean and harmonious

Definition and structure are the hallmarks of the Edge Cut manufactured stone profile. Consistent, cleancut edges and uniform sizes result in a harmonious and coordinated appearance, yet each stone features unique textures and shadow lines for individual character.













Polar Glacier Color Palette - pg. 38



Tundra Shale Color Palette - pg. 19

Shale Color Palette - pg. 19

OLYMPUS CHISEL CUT

1.

CHISEL CUTTM

Irregular and diverse

Variety is the characteristic of our Chisel Cut stone—this profile combines the structure of predominantly rectangular shapes with irregular depths, diverse sizes, and varied textures, creating a balanced, complementary look with great visual impact. Chisel Cut manufactured stone veneer offers the versatility of either a grouted or dry-stacked application.



Brindle Mesquite Color Palette - pg. 51



Cascade Mesa Color Palette - pg. 43



Olympus Shale Color Palette - pg. 23



Silverlake Shale Color Palette - pg. 21



Sterling Shale Color Palette - pg. 22



Wellington Shale Color Palette - pg. 21



TERRA CUT[™]

Striking and dimensional

Terra Cut manufactured stone embodies the key characteristics of coarse-grained, glacier-worn, striated stones. Large and small slabs intermingle for a cobbled look, and multi-textured, rugged surfaces create striking shadow lines.



Flintridge Shale Color Palette - pg. 22



Frost Shale Color Palette - pg. 24



Graphite Shale Color Palette - pg. 15



Niagara Shale Color Palette - pg. 17



Rainier Glacier Color Palette - pg. 38



Russet Cavern Color Palette - pg. 34



Slate Shale Color Palette - pg. 26



Summit Fossil Color Palette - pg. 29





NATURAL CUTTM

Add a touch of old country charm

A ProVia original, this stone veneer profile utilizes slab configurations with irregular sizes and varied textures to re-create the appeal of Old Country architecture. Rugged edges portray a chiseled, uniform look, while the disparate proportions provide a break in the block formations. Add our Natural Cut stone in small doses, like porch columns or entryways, to enhance the visual appeal of your home or make a bold statement with a whole new exterior that emulates the look of a historic mansion or fortress.



Alta Shale Color Palette - pg. 16



Ashworth Copper Color Palette - pg. 52



Fernwood Spanish Moss Color Palette - pg. 60



Seaboard Shale Color Palette - pg. 20



Woodbridge Mesa Color Palette - pg. 44





LEDGESTONE

Irregular and imperfect

Jagged, rough, and random in size and shape, our Ledgestone profile's imperfect surfaces and earthy brown and gray hues are so authentic looking, you'd swear they were quarried naturally. Dramatic shadows between the individual stones of Ledgestone veneer change with the sun's position, giving this style a fluid and striking curb appeal. Dry stacking and grouting can offer even more design options.



Brighton Desert Sands Color Palette - pg. 55



Shale Color Palette - pg. 24



Osage Fossil Color Palette - pg. 30



Oxford Shale Color Palette - pg. 25



Ozark Mesa Color Palette - pg. 44



Prescot Mesa Color Palette - pg. 43



Rushmore Timber Color Palette - pg. 64



Saginaw Mesquite Color Palette - pg. 50



Santee Mesa Color Palette - pg. 45



Southbriar Spanish Moss Color Palette - pg. 59



Susquehanna Cavern Color Palette - pg. 34



SENECA DRY STACK, GROUTED

Ì

DRY STACK

Layered and precise

Tastes and trends change, but enduring beauty lasts a lifetime. Dry Stack stone veneer is a collection of carefully selected stone of varying thickness, in an array of hues ranging from earthen grays and charcoals to golden browns and plums. The compact, tightly layered profile and sandblasted visage exude a timeless sophistication. With no grout required, this stacked style fits easily together for a compact appearance.



Catawba Mesa Color Palette - pg. 45



Chestnut Copper Color Palette - pg. 49



Timber Color Palette - pg. 63



Erie Shale Color Palette - pg. 26



Huron Mesquite Color Palette - pg. 49



Lakepointe Desert Sands Color Palette - pg. 56





Pearl Glacier Color Palette - pg. 37



Seneca Fossil Color Palette - pg. 29



Shawnee Cavern Color Palette - pg. 33



Southport Shale Color Palette - pg. 16



Toccoa Shale Moss Color Palette - pg. 15



Whisperwood Spanish Moss Color Palette - pg. 59





Ottawa Glacier Color Palette - pg. 41



LIMESTONE

Classic shape and texture

Traditional limestone cladding has been popular for centuries – you might say it's the bedrock of stone veneer. Architectural styles dating back to the colonial period exhibit extensive use of this sedimentary stone. Our Limestone stone veneer collection includes nine chiseled square and rectangular stone profiles, replicated from stones originating in the Midwest, for a simple, classic, and natural look.



Allegheny Mesa Color Palette - pg. 46



Fossil Color Palette - pg. 30



Blue Ridge Shale Color Palette - pg. 27



Buckingham Cavern Color Palette - pg. 35



Buff Glacier Color Palette - pg. 39



Harbor Shale Color Palette - pg. 25



Ohio Vintage Glacier Color Palette - pg. 40



Glacier Color Palette - pg. 37





FIELDSTONE

Rough and imperfect

Irregular, asymmetrical and unique, the Fieldstone veneer profile takes its inspiration from natural stones deposited by glaciers and found in subsoil. The only constant in this collection is its randomness – straight edges, sharp points and indistinct shapes align beautifully, portraying the rustic charm of a country cottage or Fieldstone retaining wall.



Old Dominion Cavern Color Palette - pg. 35



Pennsylvania Mesquite Color Palette - pg. 50



Shenandoah Mesa Color Palette - pg. 46



Strathmore Desert Sands Color Palette - pg. 56



Top Rock Fossil Color Palette - pg. 31





RIVER ROCK

Curved and Fluid

Rounded corners and smooth surfaces characterize our River Rock stone veneer profile. Each stone's countenance appears as if gently polished by a flowing stream, with softened edges and lightly dimpled surfaces. Perfect for bringing the ambiance of calming waters to interior and exterior design.





Michigan Mesquite Color Palette - pg. 51

Mountain Mesa Color Palette - pg. 47





PRECISIONFIT[™]

Defined and compact

Contemporary yet classic, our PrecisionFit style features tightly fit rectangular pieces as a precast stone veneer panel system. Rugged textures, varied depths and sizes, and defined shapes create a meticulous stone facing with character and symmetry. PrecisionFit stone wall panels are easily and quickly installed, an ideal option for indoor fireplace surrounds and wall accents.







Alpine Glacier Color Palette - pg. 41



Arctic Glacier Color Palette - pg. 39



Driftwood Timber Color Palette - pg. 63



Onyx Shale Color Palette - pg. 23



Sage Gray Shale Color Palette - pg. 27

STONE TRIM & ACCESSORIES



THE FINISHING TOUCHES MAKE THE DIFFERENCE

ProVia[®] offers all the accessories you will need to professionally complete your project. Take advantage of the various shapes, sizes and colors to make a project uniquely yours. Easy to manipulate, easy to install - our trims and accent pieces finish off a design to showcase a project's most beautiful attributes. Consult the color palette sections of this catalog for recommended combinations - or design your own original creation.



ADDRESS STONES

Address stones are a great way to add that final polish and further enhance curb appeal to any project. Available in Gray Limestone or Buff Sandstone. The address stones are made to be mounted horizontally and can accommodate up to 5 numbers that will be painted black, in the Times New Roman font pictured. There is also an optional pinstripe that can be added around the numbers. Please allow 1 to 2 weeks lead time.



GRAY LIMESTONE



BUFF SANDSTONE WITH PINSTRIPE OPTION

Address stones are manufactured out of natural stone. Slight variations in color or veining may occur.

COLORS



Stone trim and accessories are available in all colors unless otherwise noted.







BLOCKS & SILLS

STANDARD SHUTTER BLOCK 131/2"W x 25/8"H x 21/2"D (Available in Buff and Light Gray only)

LARGE SHUTTER BLOCK 12⁷/8"W x 4"H x 2"D (Available in Buff and Light Gray only) WATER SILL with DRIP (1" wash) 235/8"W x 3"H x 3"D



A State of the state of the

HEARTHSTONES*



*Hearthstones and half hearthstones are not suitable for foot traffic.



WALL & COLUMN CAPS (Not available in White or Charcoal)

FLAT WALL CAPS 12"W x 24"L x 2¼"H 14"W x 24"L x 21/4"H 16"W x 24"L x 2¹/4"H

PEAKED WALL CAPS

12"W x 20"L x 2³/4"D low / 4"D high (1¹/4" wash) 14"W x 20"L x 2³/4"D low / 4"D high (1¹/4" wash) 16"W x 20"L x 2³/4"D low / 4"D high (1¹/4" wash)



COLUMN CAPS 14"W x 14"L x 2⁷/8"H 22"W x 22"L x 27/8"H 31"W x 31"L x 2⁷/8"H



UTILITY TRIM ACCENTS

HYDRANT STONE 65% "W x 7½"H x 1¾"D 1½" Diameter Hole



CLASSIC LIGHT TRIM 7½"W x 105%"H x 13⁄4"D 41⁄2" Diameter Hole



CLASSIC RECEPTACLE STONE 65%"W x 7½"H x 1¾"D 2¾"W x 4⅛"H opening



WINDOW & DOOR TRIM ACCENTS

ROW LOCKS Large 5½"W x 7½"H x 1¾"D Small 4"W x 5"H x 1¾"D





TRIM STONE 6"W x 8"H x 1¾"D



KEYSTONES

Large 111¹/2"W x 7"W x 11"H x 2"D Small 87/8"W x 6"W x 8"H x 13/4"D



CORNERS

90° corners are available in all color palettes.



THIN BRICK Long Legs: 71/4" Medium Legs: 3³/₈" Short Legs: 15/16"



RIDGE CUT[™] H: 21/8" - 6" D: 11/2" - 31/2" Long Legs: 9" - 10" Medium Legs: 7" - 8" Short Legs: 4½" - 6"



EDGE CUT™ H: 4" D: 1¼" - 2½" Long Legs: 71/4" - 83/4" Short Legs: 5" - 6¹/4"





CHISEL CUT™ H: 1½" - 4" D: 1" - 21/8" Long Legs: 91/4" - 101/4" Medium Legs: 7" - 83/4" Short Legs: 4" - 61/4"



TERRA CUT™ H: 2" - 8" D: ³/4" - 2" Long Legs: 81/2" - 91/2" Medium Legs: 5" - 61/2" Short Legs: 2" - 21/2"



NATURAL CUT™ H: 11/4" - 61/2" D: 1³/4" Long Legs: 4" - 9" Short Legs: 13/4" - 21/2"



LEDGESTONE H: 11/4" - 61/2" D: 1" - 2¹/4" Long Legs: 6¹/2" - 10" Medium Legs: 51/2" - 7" Short Legs: 11/2" - 21/4"



DRY STACK H: 1" - 5½" D: 1" - 2" Long Legs: 9" - 101/2" Medium Legs: 51/2" - 61/2" Short Legs: 11/2" - 21/4"



FIELDSTONE H: 3" - 16¹/4" D: 1" - 1¹/2" Long Legs: 6" - 10" Short Legs: 1" - 2"



LIMESTONE H: 2" - 12½" D: 1" - 1¾" Long Legs: 9" - 10" Medium Legs: 5½" - 6½" Short Legs: 2"



RIVER ROCK H: 3" - 16¹/2" D: 2" Long Legs: 51/2" - 9" Short Legs: 3/4" - 3"



PRECISIONFIT[™] H: 3¹⁵/16" D: 1" - 21/4" Long Legs: 81/2" Medium Legs: 51/2" Short Legs: 2"

GROUTING **TECHNIQUES**



A SMALL DETAIL THAT CAN DRAMATICALLY CHANGE THE **CHARACTER OF STONE**

Grout truly brings your stonework together. With traditional grouting methods, it is the grout that fills the voids between stones. Grout also plays an important part in the overall visual appearance of your finished stonework.

Selecting the type, size and color of the stone is only part of the customization process. You can select from several different grouting styles to further create the perfect look for your home.



The most common grout technique is a **standard or** raked joint. This is what you typically see with brickwork, for example. The grout is evenly applied around the edge of each stone or brick. When finished,

the grout appears as a recessed even layer, filling the gaps between stones and bricks. This is a classic, traditional technique that provides timeless beauty.





For a more old-world look. choose **overgrouting**. This technique uses a much heavier grout seam. Depending on the look you want, the grout can be even with or extend beyond the face of the stone, rather than being recessed like the standard

grout technique. Grout may even partially cover the face of the stone. The overgrout technique is especially popular with larger, irregularly shaped stones.



Many homeowners now choose the dry stack style of stonework, which is actually groutless. Mortar is used behind the stone to secure it in place, but there is no grout visible between the stones. This gives the work a very natural, casual appearance.

It appears as though the stones are simply stacked on top of one another. Dry stacked applications are not recommended where freeze/thaw is common. Consult with your Stone Mason regarding dry stack applications in your specific region and always refer to CMHA guidelines for details in these types of installations.

All of ProVia stone has a natural, ageless beauty. You can fine-tune that beauty by selecting the grouting technique that best matches your design goals. The ability to color or tint grout provides you with additional flexibility to create exactly the look you have in mind. See page 96 for more information on designing with grout colors.

Whether you want to project a classic, rustic or contemporary look, there is a grout technique available to fulfill your vision. Unlimited options give you the freedom to create your unique canvas in stone.



OVERGROUTING ON OHIO VINTAGE LIMESTONE

LIMITLESS OPTIONS



BLENDING STYLES AND COLORS

For those creative individuals, we offer the ability to mix and match stone groupings to form a completely new look. Design for a natural setting, a special gathering area of your home or yard and even your furnishings or other exterior elements to create that distinctively unique look.

THE IMAGE ON THE NEXT PAGE SHOWS THESE TWO PROFILES BLENDED TOGETHER TO CREATE A UNIQUE LOOK.

STONE VERSATILITY

Go for a unique look to distinguish your next project. We offer the ability to beautifully mix and match two or more collections to form a completely different look. At ProVia,we can recommend mixes of stones based on our extensive years of experience or create your own look. You're limited only by your imagination.

ENANDOAH FIELDSTON







HOW LIGHTING AFFECTS THE WAY YOU SEE COLOR



EXTERIOR APPLICATIONS

Choosing the color of stone for your home's exterior is important to you. Making the right color choice can increase curb appeal and the value of your home.

As you look at all the different styles and colors of ProVia stone products, it is important to factor in lighting when making your choice. Daylight, or more specifically, direct sunlight versus indirect sunlight, impacts how color is perceived.



In the image above, notice how the direct sunlight has a dramatic affect on the color of the stone. Direct sunlight can also create dramatic shadow lines providing increased visual appeal.



As you look at the stone colors in the shaded parts of the home, it begins to take on a completely different look and feel. Colors become less vivid creating a softer, more subtle look. Shadow lines are reduced and sometimes eliminated.



INTERIOR APPLICATIONS

ProVia stone products can also be installed on the interior of your home. Fireplaces, kitchens, family room walls...our diverse selection of stone profiles and colors can create pleasant, welcoming atmospheres within the walls of your home.

Color is affected by the lighting inside your home, and lighting can have a tremendous impact on how you see color, as shown in the picture above. Light reflected from painted walls, stained wood, and colored carpeting, for example, can provide dramatic color shifts that can make the stone color appear different. Thus, creating an impressive atmosphere within your home.

When choosing your ProVia stone products for exterior or interior purposes, we encourage you to choose carefully, and look at our colors within the environments they will be installed in. This will provide you with a truer representation of what you can expect to see with your finished project.



PROFESSIONAL INSTALLATION FAQ

FOR YEARS OF GUARANTEED BEAUTY

Q: Will my stone fade once installed?

A: Some color change can be expected following installation. See page 9 for more information about the natural curing process.

Q: How should I prep my doors and windows?

A: Make sure all openings are properly flashed before applying stone. This prevents water seepage from going under the application which will cause it to fail. Visit the CMHA website at

www.masonryandhardscapes.org for more information.

Q: Do I have to use grout?

- A: Your stone does not have to be grouted as long as the installation is in an area where freeze/ thaw is not common. When installing a dry stack application always refer to CMHA guidelines.
- **Q:** Can I use Hearthstones as pavers?
- A: No, Hearthstones are not approved for foot traffic.
- Q: Do you provide products for overhead installation (ceilings, overhangs, etc. with one surface adhesion)?
- A: Consult with your Stone Mason and current CMHA guidelines for details in these types of installations.
- **Q:** How close to the ground can these stones be installed?
- A: The stone should be installed no closer than 4" to the final grade or 2" to a hard surface (sidewalk, driveway, etc.)

Q: How should I clean my stone?

A: Visit our Stone Installation page at provia.com to view our video on proper cleaning procedures. Do not use power washers or harsh chemicals on or around ProVia stone products as damage may occur.

Q: Will I need anything besides stone flats and corners to finish my project?

A: Yes. When there are transitions, etc., be sure to ask about trim and architectural accessories to give your project a polished and complete look (see pages 92-95 in this catalog for details).

Q: Can I only use one kind of stone?

A: Not at all, See pages 98 & 99, or ask about our custom mixed stone applications when creating unique looks.

Q: What is the warranty on my stone?

A: ProVia stone products carries a Lifetime Limited Warranty against faulty manufacturing process or defective materials as follows:

The installation must be in compliance with the applicable specifications and requirements and the stone subjected only to normal exposure and use. ProVia guarantees its stone products against chipping, flaking, unsightly discoloration or any other serious deterioration. Warranty coverage is limited to replacement or repair of defective materials only and does not cover labor to remove or replace materials. Warranty coverage is limited to the original purchaser. The manufacturer will not be liable for any damage or defects due to misuse, building movement, installation, acts of God, fire or any other cause beyond the manufacturer's control. For the most current information, please visit the warranty section of our website at: provia.com/warranty.

MULTI-FAMILY

Our complete portfolio of exterior building products and services makes it easy for professionals to do business with us. At ProVia[®], we care for details in ways others won't and that is evident in every product we manufacture including our full line of:

- Manufactured Stone and Accessories
- Vinyl and Insulated Siding
- Energy Efficient Steel and Fiberglass Entry Door Systems
- Thermally Efficient Vinyl Windows
- Vinyl Exterior + Real Wood Interior Windows
- And, the best glazing packages available on the market

ProVia is leading the way in the Multi-Family Market in quality and service for builders, contractors and architects all across the country. Our custom capabilities along with our ability to meet industry specs set us apart from the competition. For your next project, let us take care of the details for you. Experience easy. Experience ProVia. Visit our website's professional section at: provia.com/professionals.





Stone Index

	19
ADOBE SANDS PRECISIONFIT™	
ALLEGHENY LIMESTONE	
ALPINE PRECISIONFIT™	
ALTA NATURAL CUT™	16
AMHERST LIMESTONE	30
	39
ASHWORTH NATURAL CUT™	5Z
BLUE RIDGE LIMESTONE	4U 27
BOSTON THIN BRICK	
BUCKINGHAM LIMESTONE	
BUFF LIMESTONE	
BRINDLE CHISEL CUT™	57 51
BRIGHTON LEDGESTONE	
CASCADE CHISEL CUT™	
CASTLEROCK RIDGE CUT™	20
CATAWBA DRY STACK	
CHESTNUT DRY STACK	
COBBLESTONE THIN BRICK	
COLORADO DRY STACK	
DELAWARE THIN BRICK	.3
DENALI RIDGE CUT™	17
DRIFTWOOD PRECISIONFIT™	63
ERIE DRY STACK	26
FERNWOOD NATURAL CUT™	60
FLINTRIDGE TERRA CUT™	22
FROST TERRA CUT™	
GRAPHITE TERRA CUT™	
HARBOR LIMESTONE	
HURON DRY STACK	
LAKEPOINTE DRY STACK	
MICHIGAN RIVER ROCK	
MIDNIGHT THIN BRICK	
MYSTIC LEDGESTONE	
NIAGARA TERRA CUT™ OBSIDIAN EDGE CUT™	
OHIO VINTAGE LIMESTONE	40
OHIO VINTAGE LIMESTONE	40 35
OHIO VINTAGE LIMESTONE OLD DOMINION FIELDSTONE OLYMPUS CHISEL CUT™	40 35 23
OHIO VINTAGE LIMESTONE	40 35 23 23
OHIO VINTAGE LIMESTONE OLD DOMINION FIELDSTONE OLYMPUS CHISEL CUT™ ONYX PRECISIONFIT™	40 35 23 23 30
OHIO VINTAGE LIMESTONE OLD DOMINION FIELDSTONE OLYMPUS CHISEL CUT™ ONYX PRECISIONFIT™ OSAGE LEDGESTONE OTTAWA DRY STACK OXFORD LEDGESTONE	40 35 23 23 30 41 25
OHIO VINTAGE LIMESTONE	40 35 23 23 30 41 25 44
OHIO VINTAGE LIMESTONE	40 35 23 23 30 41 25 44 37
OHIO VINTAGE LIMESTONE	40 35 23 23 30 41 25 44 37 50
OHIO VINTAGE LIMESTONE OLD DOMINION FIELDSTONE OLYMPUS CHISEL CUT™ ONYX PRECISIONFIT™ OSAGE LEDGESTONE OTTAWA DRY STACK OXFORD LEDGESTONE OZARK LEDGESTONE PEARL DRY STACK PENNSYLVANIA FIELDSTONE POLAR EDGE CUT™	40 35 23 30 41 25 44 37 50 38
OHIO VINTAGE LIMESTONE OLD DOMINION FIELDSTONE OLYMPUS CHISEL CUT™ ONYX PRECISIONFIT™ OSAGE LEDGESTONE OTTAWA DRY STACK OXFORD LEDGESTONE OZARK LEDGESTONE PEARL DRY STACK PENNSYLVANIA FIELDSTONE POLAR EDGE CUT™ PRESCOT LEDGESTONE	40 35 23 23 30 41 25 44 37 50 38 43
OHIO VINTAGE LIMESTONE OLD DOMINION FIELDSTONE OLYMPUS CHISEL CUT™ ONYX PRECISIONFIT™ OSAGE LEDGESTONE OTTAWA DRY STACK OXFORD LEDGESTONE OZARK LEDGESTONE PEARL DRY STACK PENNSYLVANIA FIELDSTONE POLAR EDGE CUT™ PRESCOT LEDGESTONE RAINIER TERRA CUT™	40 35 23 23 30 41 25 44 37 50 38 43 38
OHIO VINTAGE LIMESTONE OLD DOMINION FIELDSTONE OLYMPUS CHISEL CUT™ ONYX PRECISIONFIT™ OSAGE LEDGESTONE OTTAWA DRY STACK OXFORD LEDGESTONE OZARK LEDGESTONE PEARL DRY STACK PENNSYLVANIA FIELDSTONE POLAR EDGE CUT™ PRESCOT LEDGESTONE RAINIER TERRA CUT™ RUSHMORE LEDGESTONE	40 35 23 30 41 25 44 37 50 38 43 38 64
OHIO VINTAGE LIMESTONE	40 35 23 30 41 25 44 37 50 38 43 38 43 38 64 33
OHIO VINTAGE LIMESTONE	40 35 23 30 41 25 44 37 50 38 43 38 43 38 43 27
OHIO VINTAGE LIMESTONE	40 35 23 30 41 25 44 37 50 38 43 38 43 38 43 27 50
OHIO VINTAGE LIMESTONE	40 35 23 30 41 25 44 37 50 8 43 8 43 43 27 50 45
OHIO VINTAGE LIMESTONE	40 35 23 30 41 25 44 37 50 8 38 43 27 50 50 50 50 50 50 50 50 50 50 50 50 50
OHIO VINTAGE LIMESTONE	40 35 23 30 41 25 44 37 50 8 38 43 36 4 37 50 50 50 50 50 50 50 50 50 50 50 50 50
OHIO VINTAGE LIMESTONE	40 35 23 30 41 50 83 43 50 84 34 20 50 50 50 50 50 50 50 50 50 50 50 50 50
OHIO VINTAGE LIMESTONE	40 335 23 30 41 50 38 43 50 38 43 20 50 50 50 50 50 50 50 50 50 50 50 50 50
OHIO VINTAGE LIMESTONE	40 335 23 30 41 50 38 43 50 38 43 20 50 50 50 50 50 50 50 50 50 50 50 50 50
OHIO VINTAGE LIMESTONE	40 335 23 30 41 53 33 41 53 83 38 44 25 54 50 50 50 50 50 50 50 50 50 50 50 50 50
OHIO VINTAGE LIMESTONE	40 35 22 30 41 50 83 43 50 83 43 50 50 50 50 50 50 50 50 50 50 50 50 50
OHIO VINTAGE LIMESTONE	40 32 33 30 41 53 33 43 53 34 35 34 35 34 35 54 50 50 50 50 50 50 50 50 50 50 50 50 50
OHIO VINTAGE LIMESTONE	40 332 30 425 30 425 437 50 83 38 437 50 50 50 50 50 50 50 50 50 50 50 50 50
OHIO VINTAGE LIMESTONE	40 332 230 425 30 425 47 50 83 38 43 25 50 50 50 50 50 50 50 50 50 50 50 50 50
OHIO VINTAGE LIMESTONE	40 35 22 30 415 437 538 3438 437 5450 29 3461 8696 2942 20 20 20 20 20 20 20 20 20 20 20 20 20
OHIO VINTAGE LIMESTONE	40 32 32 33 41 53 43 53 43 53 43 54 50 54 50 53 54 50 51 51 51 51 51 51 51 51 51 51 51 51 51
OHIO VINTAGE LIMESTONE	40 32 32 33 41 54 53 33 43 54 54 50 52 33 41 86 96 97 42 51 52 51 51 51 51 51 51 51 51 51 51 51 51 51
OHIO VINTAGE LIMESTONE	40 5 32 33 41 5 43 5 3 8 4 3 6 4 3 7 5 4 5 0 5 3 6 4 2 3 3 6 4 1 8 6 9 6 9 4 2 3 4 2 5 4 5 7 5 3 8 4 3 8 4 3 7 5 4 5 7 5 3 6 4 5 7 5 3 5 3 3 3 3 4 1 5 4 4 5 3 5 3 5 3 3 3 4 1 5 4 4 5 3 5 3 5 3 5 3 5 3 5 3 5 3 5 3 5
OHIO VINTAGE LIMESTONE	40 532330 4254370833844705420936118696512342651319
OHIO VINTAGE LIMESTONE	40 532 30 415 435 33 435 437 545 29 346 186 96 97 20 51 20 20 20 20 20 20 20 20 20 20 20 20 20
OHIO VINTAGE LIMESTONE	40 32 33 34 42 44 70 83 43 84 44 70 54 20 93 46 18 69 69 42 26 51 31 97 1
OHIO VINTAGE LIMESTONE	40 435 432 432 432 432 432 432 432 432

DISCOVER MORE

WEBSITE

ProVia.com makes it easy to explore and compare numerous door, window, siding, stone or roofing options in a straightforward, interactive way. Configure a door or window, visualize products on your home, explore color palettes, and learn about different architectural styles—all from our innovative Design Center. Save your favorite products, colors, photos or ideas throughout the site into your own ProVia portfolio for reference any time and share them across your favorite social media platforms. **>**

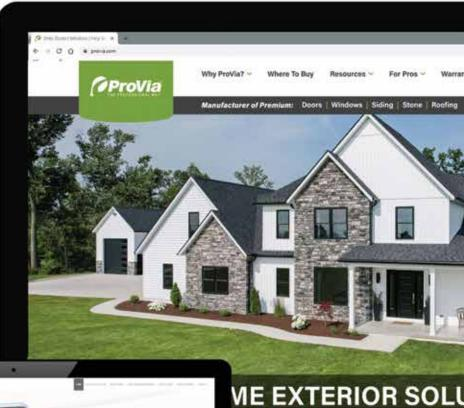


VISUALIZER

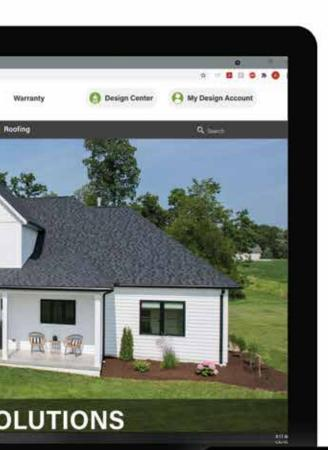
Let your imagination run free with this exterior home design tool. Select from a library of existing home styles or upload a photo of your own home.

In a few easy steps, update your siding color, add stone or metal roofing, configure windows, or create a one-of-a-kind entry door system.

Looking for professionally inspired color and product palettes? Apply one of our pre-selected Designer Collections to create a curb-appealing look. ∇







APP

Use the ProVia app to configure doors and windows or select from an extensive collection of vinyl siding, manufactured stone and metal roofing styles.

FEATURES

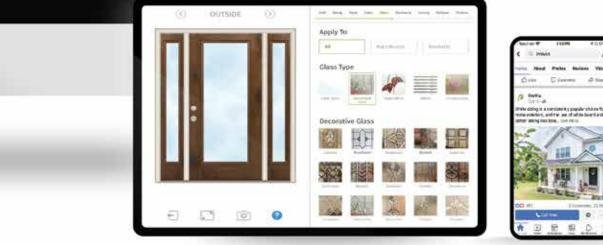
Door and Window Configuration Vinyl Siding Profiles, Colors and Accessory Accents Manufactured Stone Styles, Color Palettes and Grout Options Metal Roofing Profiles, Trims and Colors Videos, Photo Galleries and Catalogs ProVia Dealer Locator



SOCIAL MEDIA

We love seeing how you apply our products to your ∇ home. Please share your photos with us.







"To serve, by caring for details in ways others won't." It's not just our mission, but a way of letting our light shine every day at ProVia[®]. We continually strive to put these words into action by providing unmatched quality and service. The P-icon symbolizes each employee's commitment to devoting the utmost care, pride and quality into each building product we manufacture...it's The Professional Way.



© 2023 ProVia Z-MK-10001-24 | 9/23 Distributed by: